

High Speed Connectors

Series YFT Shielded High Speed FFC (0.5mm Pitch) for HF507S

Specifications

Insulation Resistance:	100M Ω min. at 500V DC or higher
Contact Resistance:	1.7Ω/m
Withstanding Voltage:	250V AC for 1 minute
Voltage Rating:	30V AC DC
Current Rating:	0.2A or less
Operating Temp. Range:	-40°C to +80°C
Characteristic Impedance:	100±10Ω
Intra / Inter Skew:	10 ps/m or less
Attenuation:	19db/m at 5GHz (reference only)
Bending at 180°:	20 times or more

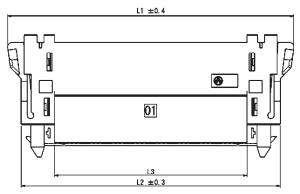
Materials and Finish

Housing:	LCP (GF), black
Lock Hold:	SUS t = 0.2mm
Contacts:	Phosphor Bronze, (t = 0.15mm) Ni-Au plating
Terminal:	Phosphor Bronze, (t = 0.15mm) Ni-Au plating

Features

- High speed transmission 3Gbps
- **Differential impedance 100** Ω
- One shielding
- UL compliant

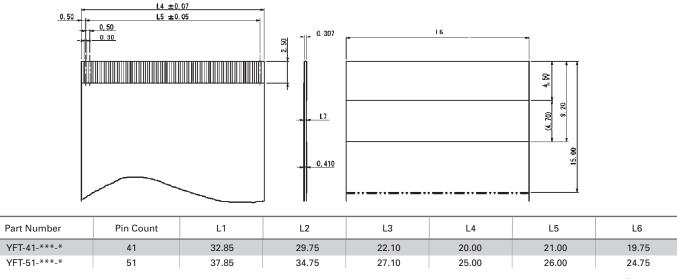
Utline Dimensions





Utline Cable Dimensions

C−*6* Connectors



SPECIFICATIONS AND DRAWINGS ARE SUBJECT TO ALTERATION WITHOUT PRIOR NOTICE - DIMENSIONS IN MILLIMETER



A = Adapters on the same sideB = Adapters on reversed side

**

_

250 - *



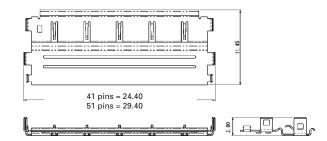
Part Number (Details)

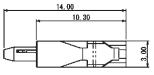
YFT

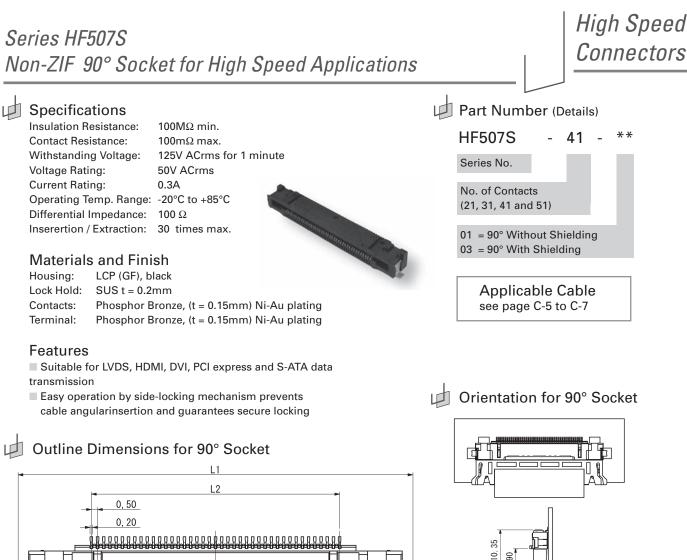
Series No

No. of Contacts (41 and 51)

Length in mm





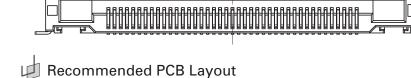


4, 45

3, 75 35

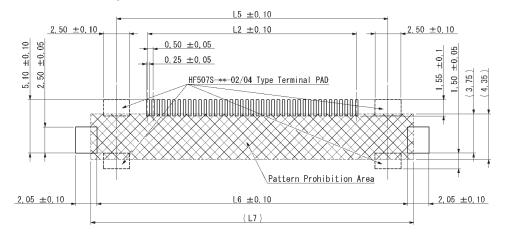
0,60

Non-ZIF Connectors for High Speed Cable



L3

L4



Part Number	Pin Count	L1	L2	L3	L4	L5	L6	L7
HF507S-21-0*	21	16.00	10.00	6.60	20.10	16.00	19.75	20.95
HF507S-31-0*	31	21.00	15.00	11.60	25.10	21.00	24.75	25.95
HF507S-41-0*	41	26.00	20.00	16.60	30.10	26.00	29.75	30.95
HF507S-51-0*	51	31.00	25.00	21.60	35.10	31.00	34.75	35.95

High Speed Connectors

Series HF507S Non-ZIF 180° Socket for High Speed Applications

